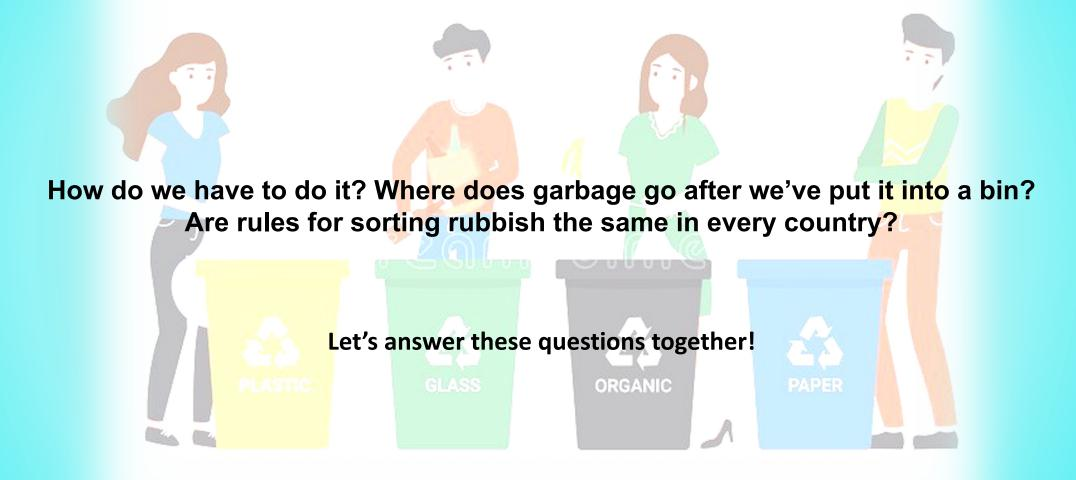
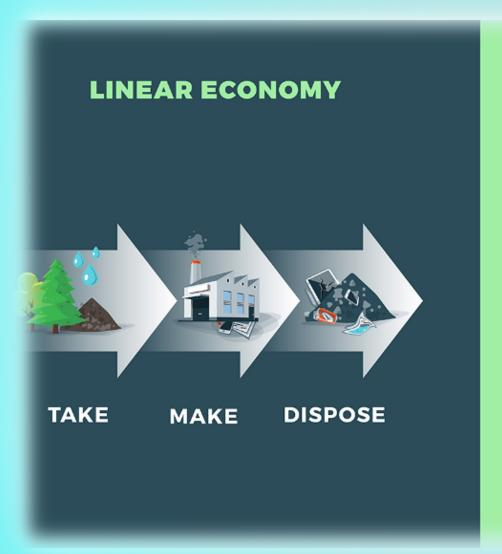
# Sorting rubbish



Research carried out by Francesco Ferrari, Nicole Cirillo, Martina Benvenuti and Monsif Sobti

## Linear vs circular economy





### Municipal rubbish data in Europe and in Italy

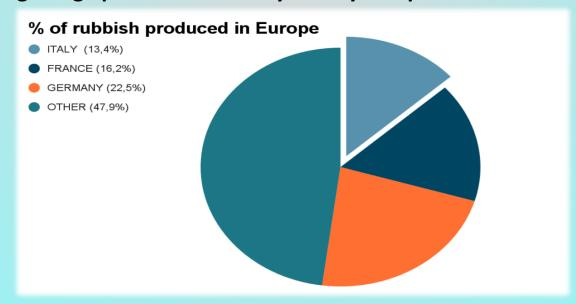
country	kg/prsn per year	tonne*1000
European Union	502	224447

These are the European data of the garbage produced on average by a single person in one year and the total amount of garbage produced in the year 2019.

Below are the quantities of garbage produced annually in Italy (per person and in total):

Italy 503 30023
-----------------

These are the quantities of garbage produced annually in Italy compared to other European countries:



### **RUBBISH COLLECTION:**

Door-to-door pick up



Recycling area







#### **WASTE SEPARATION:**

1. Organic



2. Paper



3. Glass



4. Plastic and Cans



5. Not recyclable



6. Green



#### Rubbish in Adria in 2020



COMUNE ADRIA ANNO 2020

COMPOSIZIONE
MERCEOLOGICA
RIFIUTI
DIFFERENZIATI
AL NETTO
DEGLI SCARTI



## Tags for sorting rubbish







Brown for biowaste



Light blue for metal





Yellow for plastic



Red for batteries



Gray for mixed waste

Blue for paper